

INVESTOR PRESENTATION

JANUARY 2020



LEGAL DISCLAIMER

This investor presentation ("Investor Presentation") is for informational purposes and does not constitute an offer to sell, a solicitation of an offer to buy, or a recommendation to purchase any equity, debt or other financial instruments of DraftKings Inc. ("DraftKings", "DK" or "the Company"), Diamond Eagle Acquisition Corp. ("DEAC") or SBTech (Global) Limited ("SBT" or "SBTech") or any of their affiliates. The Investor Presentation has been prepared to assist investors in making their own evaluation with respect to the proposed business combination, as contemplated in the definitive Business Combination Agreement entered into by and among DEAC, DraftKings, SBT, DEAC NV Merger Corp., DEAC Merger Sub, the shareholders of SBT party thereto and their representative and for no other purpose. It is not intended to form the basis of any investment decision or any other decision in respect of the business combination. The information contained herein does not purport to be all-inclusive. The data contained herein is derived from various internal and external sources. No representation is made as to the reasonableness of the assumptions made within or the accuracy or completeness of any projections or modeling or any other information contained herein. Any data on past performance or modeling contained herein is not an indication as to future performance. DEAC, DraftKings and SBT assume no obligation to update any information in this Investor Presentation, except as required by law.

Important Information About the Business Combination and Where to Find It

In connection with the proposed business combination, DEAC NV Merger Corp., a subsidiary of DEAC and the going-forward public company to be renamed DraftKings Inc. at closing ("New DraftKings" or "New DK"), has filed a registration statement on Form S-4 (the "Registration Statement") with the U.S. Securities and Exchange Commission (the "SEC"), which includes a proxy statement/prospectus, and certain other related documents, to be used at the meeting of DEAC stockholders to approve the proposed business combination. This material is not a substitute for the definitive proxy statement/prospectus regarding the proposed business combination. Investors and security holders of DEAC are urged to read the proxy statement/prospectus, any amendments thereto and other relevant documents that are filed with the SEC carefully and in their entirety because they contain important information about DraftKings, SBT, DEAC and the proposed business combination. The definitive proxy statement will be mailed to stockholders of DEAC as of a record date to be established for voting on the proposed business combination. Investors and security holders are able to obtain copies of the Registration Statement and other documents containing important information about each of the companies once such documents are filed with the SEC, without charge, at the SEC's web site at www.sec.gov,or by directing a request to: Diamond Eagle Acquisition Corp., 2121 Avenue of the Stars, Suite 2300, Los Angeles, California, Attention: Eli Baker, President, Chief Financial Officer and Secretary, (310) 209-7280.

Participants in the Solicitation

DEAC and its directors and executive officers may be deemed participants in the solicitation of proxies from DEAC's stockholders with respect to the proposed business combination. A list of the names of those directors and executive officers and a description of their interests in DEAC is contained in the final prospectus for DEAC's initial public offering, which was filed with the SEC on May 14, 2019, and is available free of charge at the SEC's web site at www.sec.gov, or by directing a request to Diamond Eagle Acquisition Corp., 2121 Avenue of the Stars, Suite 2300, Los Angeles, California, Attention: Eli Baker, President, Chief Financial Officer and Secretary, (310) 209-7280. Additional information regarding the interests of such participants will be set forth in the Registration Statement for the proposed business combination when available.

Each of DraftKings and SBT and its directors and executive officers may also be deemed to be participants in the solicitation of proxies from the stockholders of DEAC in connection with the proposed business combination.

No Offer or Solicitation

This Investor Presentation does not constitute a solicitation of a proxy, consent or authorization with respect to any securities or in respect of the business combination. This Investor Presentation also does not constitute an offer to sell or the solicitation of an offer to buy securities, nor will there be any sale of securities in any state or jurisdiction in which such offer, solicitation or sale would be unlawful prior to registration or qualification under the securities laws of any such jurisdiction. No offering of securities will be made except by means of a prospectus meeting the requirements of Securities Act of 1933, as amended, or an exemption therefrom.

Industry and Market Data

This presentation includes information and statistics regarding market participants in the sectors in which DraftKings and SBT compete and other industry data which was obtained from third-party sources, including reports by market research firms and company filings.

Trademarks

This presentation may contain trademarks, service marks, trade names and copyrights of other companies, which are the property of their respective owners. Solely for convenience, some of the trademarks, service marks, trade names and copyrights referred to in this presentation may be listed without the TM, SM © or ® symbols, but DEAC, DraftKings, and SBT will assert, to the fullest extent under applicable law, the rights of the applicable owners, if any, to these trademarks, service marks, trade names and copyrights.

LEGAL DISCLAIMER (CONTINUED)

Use of Non-GAAP Financial Matters

This presentation includes non-GAAP financial measures, including EBITDA. DEAC, DraftKings and SBT believe that these non-GAAP measures are useful to investors for two principal reasons. First, they believe these measures may assist investors in comparing performance over various reporting periods on a consistent basis by removing from operating results the impact of items that do not reflect core operating performance. Second, these measures are used by DraftKings' and SBT's management to assess its performance and may (subject to the limitations described below) enable investors to compare the performance of the combined company to its competition. DEAC, DraftKings and SBT believe that the use of these non-GAAP financial measures provides an additional tool for investors to use in evaluating ongoing operating results and trends. These non-GAAP measures should not be considered in isolation from, or as an alternative to, financial measures determined in accordance with GAAP. Other companies may calculate these non-GAAP financial measures differently, and therefore such financial measures may not be directly comparable to similarly titled measures of other companies.

Projected Financial Information

This presentation contains financial forecasts, which were prepared in good faith by DraftKings and SBT on a basis believed to be reasonable. Such financial forecasts have not been prepared in conformity with generally accepted accounting principles ("GAAP"). Neither DraftKings', SBT's nor DEAC's independent auditors have audited, reviewed, compiled or performed any procedures with respect to the projections for the purpose of their inclusion in this presentation, and accordingly, they have not expressed an opinion nor provided any other form of assurance with respect thereto for the purpose of this presentation. These projections are for illustrative purposes only and should not be relied upon as being necessarily indicative of future results. Certain of the above-mentioned projected information has been provided for purposes of providing comparisons with historical data. The assumptions and estimates underlying the prospective financial information are inherently uncertain and are subject to a wide variety of significant business, economic and competitive risks and uncertainties that could cause actual results to differ materially from those contained in the prospective financial information. Projections are inherently uncertain due to a number of factors outside of DraftKings', SBT's and DEAC's control. Accordingly, there can be no assurance that the prospective results are indicative of the future performance of DraftKings, SBT, DEAC or the combined company or that actual results will not differ materially from those presented in the prospective financial information. Inclusion of the prospective financial information in this presentation should not be regarded as a representation by any person that the results contained in the prospective financial information will be achieved.

Forward Looking Statements and Investment Considerations

Certain statements made in this presentation are "forward looking statements" within the meaning of the "safe harbor" provisions of the United States Private Securities Litigation Reform Act of 1995. When used in this presentation, the words "estimates," "projected," "expects," "anticipates," "forecasts," "plans," "intends," "believes," "seeks," "may," "will," "should," "future," "propose" and variations of these words or similar expressions (or the negative versions of such words or expressions) are intended to identify forward-looking statements. These forward-looking statements are not quarantees of future performance, conditions or results, and involve a number of known and unknown risks, uncertainties, assumptions and other important factors, many of which are outside Diamond Eagle's, DraftKings' or SBTech's control, that could cause actual results or outcomes to differ materially from those discussed in the forward-looking statements. Important factors, among others, that may affect actual results or outcomes include the inability to complete the business combination (including due to the failure to receive required shareholder approvals, failure to receive approvals or other determinations from certain gaming regulatory authorities, or the failure of other closing conditions); the inability to recognize the anticipated benefits of the proposed business combination; the inability to obtain or maintain the listing of the New DraftKings' shares on Nasdag following the business combination; costs related to the business combination; the risk that the business combination disrupts current plans and operations as a result of the announcement and consummation of the business combination; New DraftKings' ability to manage growth; New DraftKings' ability to execute its business plan and meet its projections; potential litigation involving Diamond Eagle, DraftKings, SBTech, or after the closing, New DraftKings; changes in applicable laws or regulations, particularly with respect to gaming, and general economic and market conditions impacting demand for DraftKings or SBTech products and services, and in particular economic and market conditions in the media/entertainment/gaming/software industry in the markets in which DraftKings and SBTech operate: and other risks and uncertainties indicated from time to time in the proxy statement/prospectus relating to the business combination, including those under "Risk Factors" therein, and in Diamond Eagle's and/or New DraftKings' other filings with the SEC. None of Diamond Eagle, DraftKings or SBTech undertakes any obligation to update or revise any forward-looking statements, whether as a result of new information, future events or otherwise, except as required by law.

THE DRAFTKINGS / DIAMOND EAGLE TEAM



Jason Robins
Chief Executive Officer
and Co-Founder of DraftKings

- Co-founded DraftKings in 2011 and has served as DraftKings' Chief Executive Officer since inception
- Oversees the company's strategy and operations
- Has built a reputation for expanding DraftKings' reach across numerous platforms through wide-ranging, forwardthinking partnerships
- Attended Duke University where he received his B.S. in Economics and Computer Science



Jason Park
Chief Financial Officer
of DraftKings

- Joined DraftKings as Chief Financial Officer in June 2019
- Responsible for accounting, tax, treasury, financial planning and analysis, and investor relations
- Prior to joining DraftKings, worked at Bain Capital as an Operating Partner focused on technology investments from January 2009 to June 2019
- Received his M.B.A. from the Wharton School and B.B.A. and Master of Accountancy from the University of Michigan



Harry Sloan
Principal Founder of
Diamond Eagle

- Founding investor of Diamond Eagle
- Has co-led four prior public acquisition vehicles and raised a total of over \$1.3 billion
- Has held various executive level positions at media and entertainment companies, including serving as Chairman and CEO of MGM from 2005-2009
- Holds J.D. from Loyola Law School and B.A. from UCLA



OUR MISSION

"We make life more exciting by responsibly creating the world's favorite real-money games and betting experiences"

OUR VISION

"To build the best, most trusted, and most customer-centric destination for skin-in-thegame fans, to develop the most innovative and entertaining real money gaming products and offers, and to forever transform the manner in which people experience sports"

TABLE OF CONTENTS

Massive Global Sports Betting and iGaming Opportunity \$70BN+
Global
Sportsbook TAM⁽¹⁾

~\$40BN Expected U.S. OSB and iGaming TAM⁽²⁾

Premier Brand in Digital Sports Entertainment and Leader in the U.S. Market Rated DFS and Sportsbook Platform⁽³⁾

6 States
with live
New DK OSB(4)

3 DraftKings and SBTech Together Create a Global, Vertically-Integrated Powerhouse U.S. and International

\$100MM+ Cost Synergies

Attractive Economic Profile Positioned for Long-Term Profitability

~38%
State-Level
OSB Contribution
Margin at Maturity

Path to \$1BN+ in EBITDA(5)

Vertically Integrated, Sports Betting and iGaming Company Well Capitalized for the Future

Public Currency



\$500MM+ Cash Infusion⁽⁶⁾

Source: H2 Gambling Capital Global All Product Summary Report, June 2019.

"TAM" stands for total addressable market and is measured in gross gaming revenue.

"OSB" stands for online sportsbook.

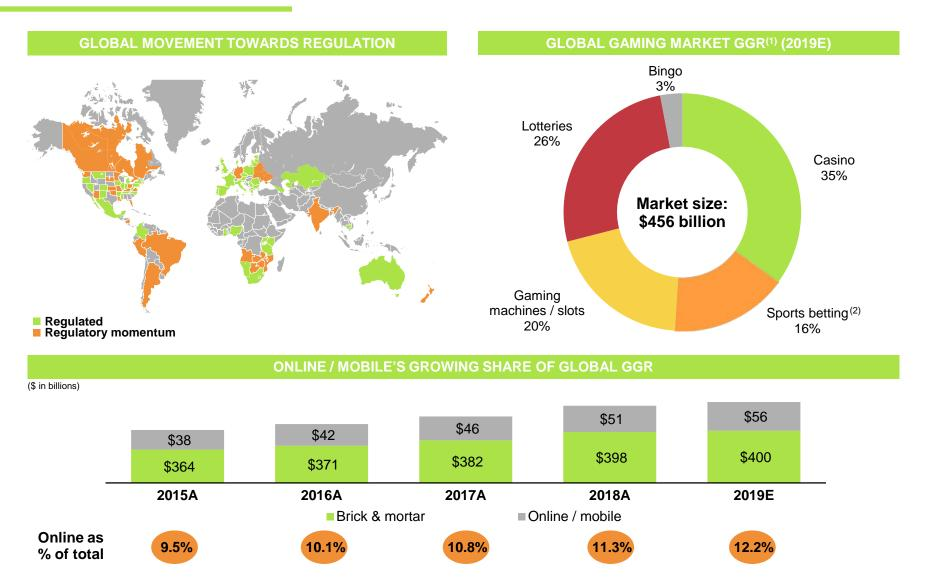
"DFS" stands for daily fantasy sports.

Live New DK OSB states include IN, NH, NJ, OR, PA, and WV.

(5) See page 22 for detailed assumptions.

Assumes no redemptions from DEAC's trust account.

MASSIVE GLOBAL MARKET OPPORTUNITY



Source: Eilers and Krejcik Gaming. 2018 Oxford Economics U.S. population estimates. H2 Gambling Capital Global All Product Summary Report, June 2019.

[&]quot;GGR" stands for gross gaming revenue.

1 THE U.S. ONLINE SPORTS BETTING MARKET IS ESTIMATED TO BE \$18-23 BILLION AT MATURITY



Source: NJ Department of Gaming Enforcement; H2 Gambling Capital Global All Product Summary Report, June 2019; U.S. Census Bureau; U.K. Office for National Statistics. Industry Research.

(1) Applies 5 year historical NJ iGaming CAGR (28%) to annualized H1'19 NJ OSB GGR (\$180 million) to calculate 2023E NJ OSB GGR; extrapolation based on percentage of U.S. population.

Applies 2020E O.K. GGK per addit (\$00) to 0.3. addit population (254 million).

⁽¹⁾ Applies 5 year historical NJ IGaming CAGR (28%) to annualized HT 19 NJ OSB GGR (\$160 million) to calculate 2023E NJ OSB GGR, extrapolation based on percentage of 0.5. population (254 million). 2023E U.K. GGR calculated as 2018 U.K. GGR grown at 5-yr historical OSB CAGR.

 ⁽³⁾ Applies 2023E AU GGR / adult (\$92) per H2 Gambling to U.S. adult p
 (4) Represents average of analyst estimates for entire U.S. population.

SPORTS BETTING IS LEGALIZED IN STATES REPRESENTING JUST OVER ONE-THIRD OF THE U.S. POPULATION

- Following the repeal of the Professional and Amateur Sports Protection Act (PASPA) in May 2018, 21 states, representing approximately 36 percent of the U.S. population, have legalized sports betting in some form (retail, mobile, or both)
 - 14 states have legalized online sports betting, representing approximately 24% of the U.S. population
 - 9 states are currently live, representing approximately 13% of the U.S. population
 - DraftKings (including SBTech) is live in 6 states, representing approximately 11% of the U.S. population

		% of U.S. Population	Legalized ⁽¹⁾	Online ⁽²⁾	Online Live or Pending Launch ⁽³⁾
1	New Jersey	2.7%	✓	✓	✓
2	West Virginia	0.6%	✓	✓	✓
3	Indiana	2.0%	✓	✓	✓
4	Oregon	1.3%	✓	✓	✓
5	Pennsylvania	3.9%	✓	✓	✓
6	New Hampshire	0.4%	✓	✓	✓
7	Nevada	0.9%	✓	✓	✓
8	Rhode Island	0.3%	✓	✓	✓
9	Iowa	1.0%	✓	✓	✓
10	Tennessee ⁽⁴⁾	2.1%	✓	✓	
11	Washington, DC	0.0%	✓	✓	✓
12	Illinois	3.9%	✓	✓	
13	Colorado	1.7%	✓	✓	✓
14	Michigan	3.1%	✓	✓	
15	Delaware	0.3%	✓	-	-
16	Mississippi	0.9%	✓	-	-
17	New Mexico ⁽⁵⁾	0.6%	✓	-	-
18	Montana	0.3%	✓	-	-
19	Arkansas	0.9%	✓	-	-
20	New York	6.0%	✓	-	-
21	North Carolina	3.2%	✓	-	-
	% of U.S. Population		36%	24%	13%



Indicates states that DraftKings' OSB is currently live in, representing ~11% of the U.S. population⁽⁶⁾

Source: "U.S. sports betting tracker" from Gambling Compliance; "Where is sports betting legal in the U.S.?" from Legal Sports Report, U.S. Census Data as of July 2018 (https://www2.census.gov/programs-surveys/popest/tables/2010-2018/state/totals/nst-est2018-02.xlsx).

Note: States within each category sorted by launch date where applicable. Live DK states sorted by DK launch date. States pending online launch sorted by legalization date.

Indicates states that have legalized sports betting in some form.

- 2) Indicates states with online sportsbooks.
- (3) Green check indicates states with operational online sports betting, while yellow check indicates states that are still pending launch.
 - Tennessee is the only state without retail sportsbooks.
- 5) In New Mexico, sports betting is limited to provision by Native American tribes.
 - Includes SBTech, which provides its online and retail sportsbook offering to the Oregon State Lottery.

U.S. IGAMING IS THE NEXT WAVE

- iGaming is nearly a half billion dollar industry in New Jersey; growth has accelerated since the introduction of OSB in August 2018
- Based on an extrapolation of NJ, we estimate the U.S. iGaming opportunity to be approximately \$21 billion in GGR







Reflects actual data through September 30, 2019, which is then annualized.

1 THE U.S. OSB AND IGAMING OPPORTUNITY: ~\$40BN TAM

DRAFTKINGS' ONLINE SPORTS BETTING TRAJECTORY

\$18BN

Implied Total U.S. Market⁽¹⁾

65%

of U.S. Population with Legalized OSB⁽²⁾

20-30%

DraftKings'
OSB Market Share

\$2.3-3.5BN

in Gross OSB Revenue

DRAFTKINGS' IGAMING TRAJECTORY

\$21BN

Implied Total U.S. Market⁽³⁾

30%

of U.S. Population with Legalized iGaming⁽⁴⁾

10-20%

DraftKings' iGaming Market Share

\$600MM-1.2BN

in Gross iGaming Revenue

\$2.9-4.7BN

OSB and iGaming Gross Revenue Opportunity for DraftKings

Source: Eilers and Krejcik Gaming, New Jersey Division of Gaming Enforcement.

- (1) Based on extrapolation of New Jersey market on page 7.
- (2) OSB is legalized in states representing 24% of the U.S. population today.
- 3) Based on extrapolation of New Jersey market on page 9.
- (4) iGaming is legalized in states representing 10% of the U.S. population today.

DRAFTKINGS' DFS BUSINESS IS A DISTINCT COMPETITIVE ADVANTAGE

DRAFTKINGS' DFS ADVANTAGE

\$213MM

Strong Relationships 43 States / ~60%+

2019E Revenue

with Regulators, Leagues, and Media

Live **DFS Market Share**

Profitable

Business Unit

Superior Capabilities

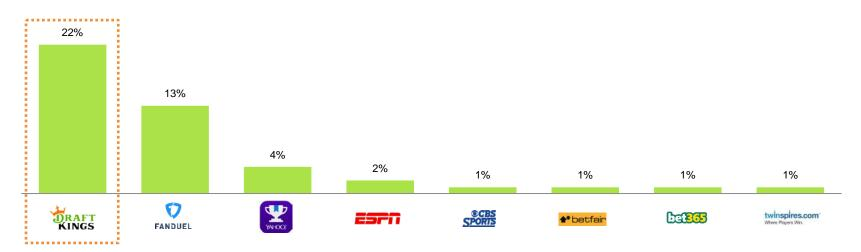
Customer Acquisition, CRM, Cross-Selling, Data Analytics, and more

4 Million+

DFS Paid Users

DRAFTKINGS IS TOP OF MIND WITH CONSUMERS(1)

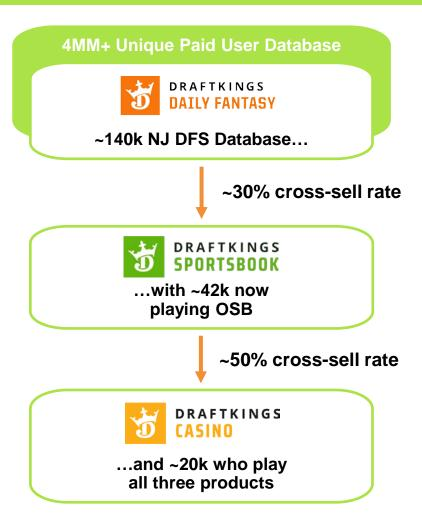
Question asked: "When you think about brands that allow you to win money on sporting events, what is the first brand that comes to mind?"



2 DFS DATABASE PROVIDES IMMEDIATE SOURCE OF ONLINE SPORTS BETTING AND GAMING USERS

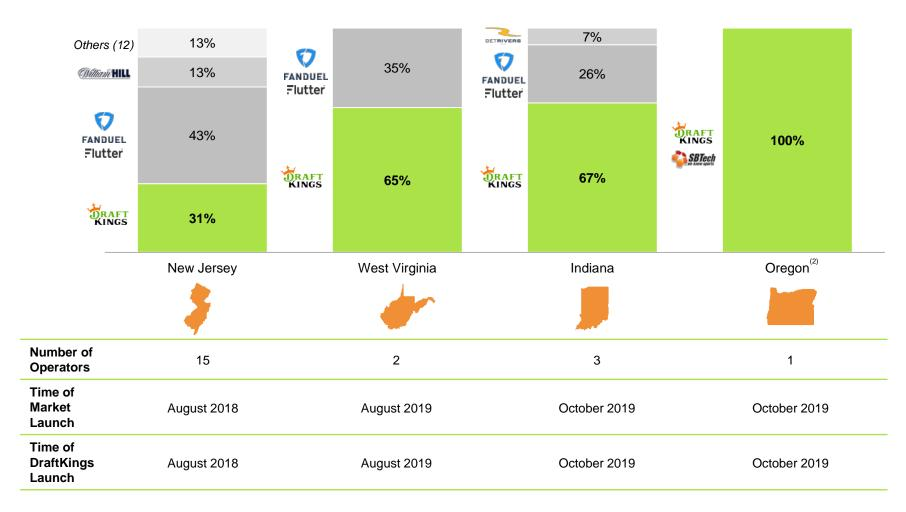
CROSS-SELL ACROSS DRAFTKINGS' OFFERINGS IN NEW JERSEY

- We have a 4MM+ unique paid user database
- Our "single account" platform creates a seamless user experience across offerings
- As evidenced in NJ, we have proven crosssell capabilities that magnify customer engagement
- DFS paid user database across 43 states creates a significant base for future OSB and iGaming users as new states go live



2 SUCCESS IN ONLINE SPORTS BETTING

OSB MARKET SHARE BY GGR - NOVEMBER 2019 YTD(1)



Source: State gaming and lottery commissions, Legal Sports Report.

Represents New DK's position through SBTech.

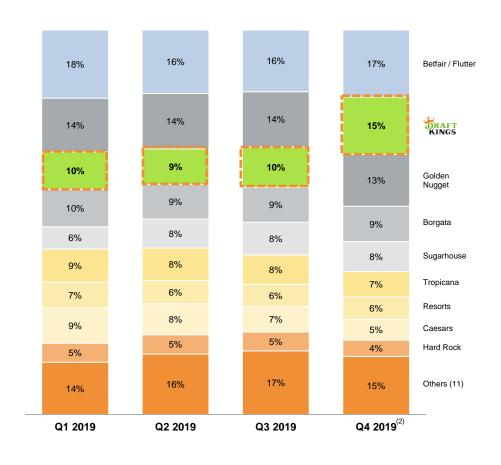
Note: NJ market share separates Stars/Resorts and PointsBet GGR from DraftKings' and FanDuel's licenses, respectively. PointsBet OSB GGR estimated as ~12% of license.

Excludes PA and NH as full months of data unavailable for the period. YTD calculated excludes month of launch for WV and IN.

KEY TAKEAWAYS

- New Jersey iGaming has been legal for five years and DraftKings is the newest entrant
- DraftKings has established itself as the #2 player in New Jersey⁽¹⁾ within one year of launch and with very little marketing spend
- 98% of DraftKings' iGaming paid users have been cross-sold from other DraftKings' product offerings; most traditional casino-based operators do not have a comparable user data base
- DraftKings has the potential to establish higher market share in states where there are no incumbent iGaming operators
- DraftKings anticipates two iGaming states will be live in 2020

NJ IGAMING MARKET SHARE(1)



3 DRAFTKINGS & SBTECH: A FULLY INTEGRATED PLATFORM THAT ENABLES DRAFTKINGS' MISSION



First-to-market with innovative products focused on the U.S. sports fan



Ability to control our product roadmap and give customers what they want through proprietary, in-house technology







Access meaningful pockets of additional end users in the U.S. and abroad



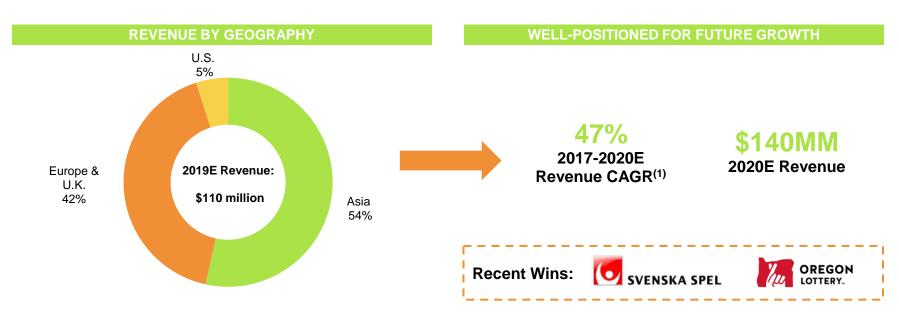
Provide fuel for growth through **cost synergies** of \$100MM+ at maturity and industry-leading unit economics

3 SBTECH: A LEADER IN ONLINE GAMING TECHNOLOGY

COMPANY OVERVIEW

- Positioned as one of the fastest growing tech firms within sports betting, with an omni-channel solution
- Proven track record of outperformance vs. industry peers on growth and margin
- Growing global footprint with material new opportunities emerging in Europe, U.S., Africa, Latin America, and Asia





3 TECHNOLOGY ENABLES MULTI-CHANNEL ACCESS TO USERS GLOBALLY



4 CAC ADVANTAGE DUE TO DFS DATABASE AND MARKETING KNOW HOW

CUSTOMER ACQUISITION IN NEW JERSEY

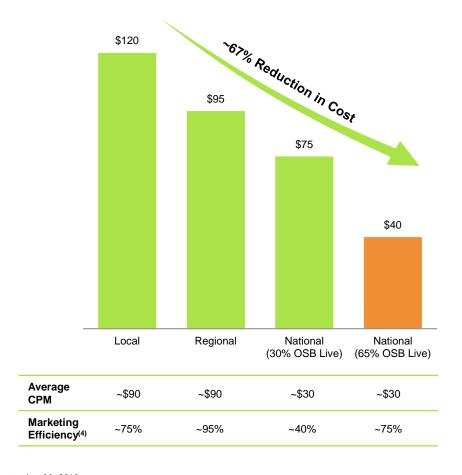
New Jersey Unique Paid Users

A OSB or iGaming Paid Users Cross Sold from Existing DFS Database 93k Newly Acquired Paid Users 136k Total NJ Unique Paid Users 136k

More than one-third of NJ paid users are from our existing NJ DFS database of ~140K⁽²⁾

ILLUSTRATIVE MARKETING EFFICIENCY AT SCALE

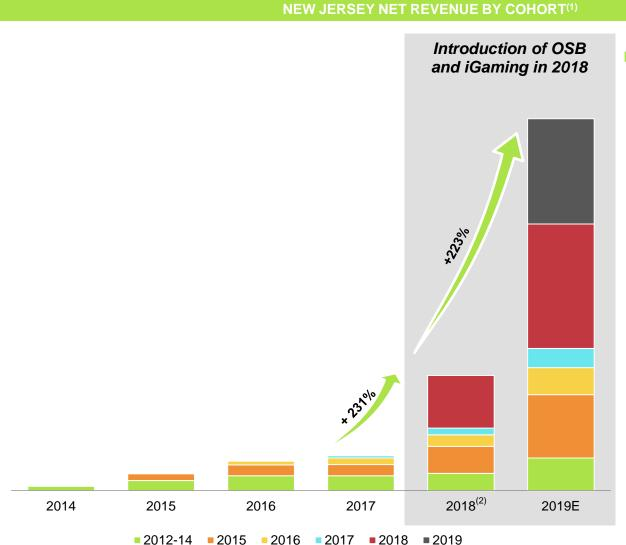
Average Effective Cost per Thousand ("eCPM")(3)



Note: OSB and iGaming database figures reflect paid users from OSB launch in August 2018 through September 30, 2019.

- Excludes existing out-of-state DFS users who have used the product in New Jersey.
- (2) DFS existing database defined as number of cumulative unique paid users living in New Jersey prior to OSB launch in August 2018.
- (3) eCPM calculated as average CPM divided by marketing efficiency.
 - Marketing efficiency is the percentage of impressions that reach live DK states.

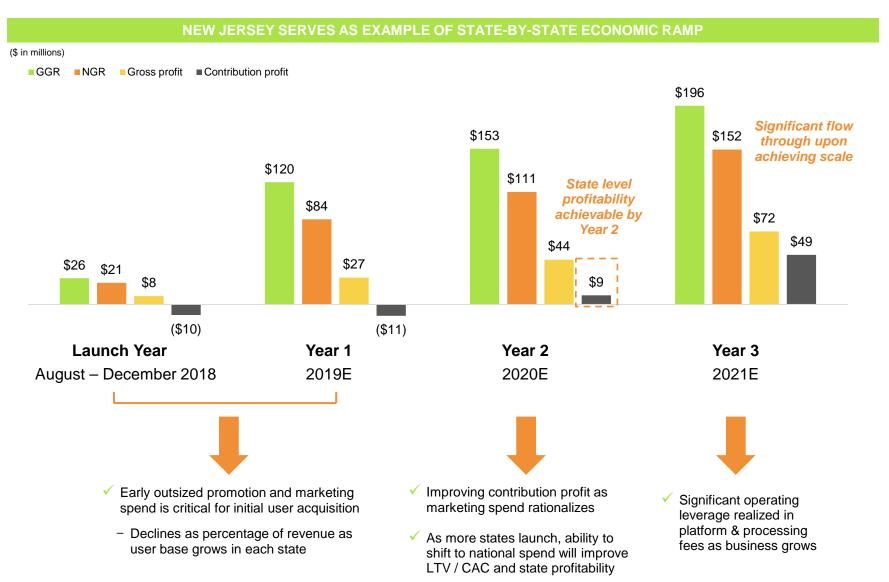
PROVEN REVENUE RETENTION DRIVES LTV



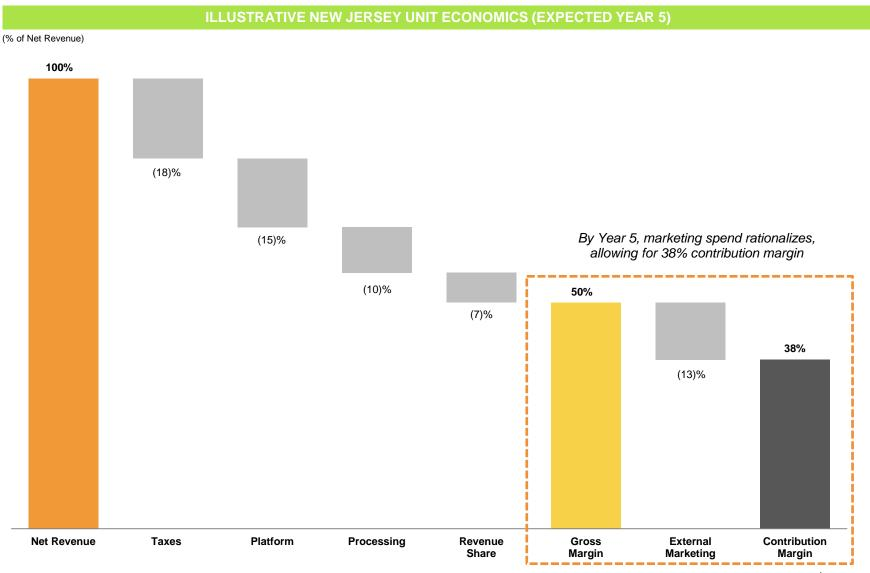
Key Takeaways

- Each cohort has expanded in both years since the introduction of **OSB** and iGaming
- In the first full-year with all products live (i.e. 2019E), 2012-2017 cohorts experienced a 4.1x increase in revenue relative to 2017
- Size of new cohorts is significantly larger than past cohorts

4 EXPECTED NEW JERSEY CONTRIBUTION PROFIT DEMONSTRATES SPEED TO PROFITABILITY



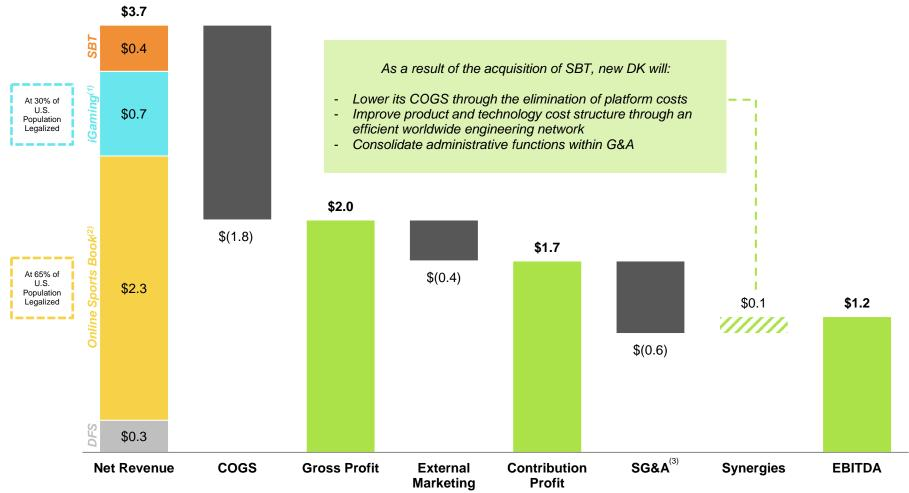
NEW JERSEY EXPECTED TO ACHIEVE 38% CONTRIBUTION MARGIN



ILLUSTRATIVE PATH TO \$1 BILLION+ IN EBITDA

(\$ in billions)

- Assumes 65% of population has live OSB and 30% of population has live iGaming, and then rolls forward 5 years to "maturity"
- Assumes DK has 25% and 15% market share in OSB and iGaming, respectively



Note: Figures may not foot due to rounding.

Assumes 30% of U.S. population has access to legalized iGaming with DraftKings achieving 15% market share. Net of promotional allowances (22% of gross revenues).

⁽²⁾ Assumes 65% of U.S. population has access to legalized sports betting with DraftKings achieving 25% market share. Net of promotional allowances (22% of gross revenues). (3)

5 COMBINED COMPANY PROJECTION MODEL

ASSUMPTIONS

2020 Assumptions

- Online sportsbook live in current "line-of-sight" states, which represent approximately 10% of the U.S. population
- iGaming live in NJ and PA
- DFS continues to maintain leading market position
- SBTech grows from existing and newly acquired customers

2021 Assumptions

- Additional states legalize / launch online sports betting;
 OSB available to approximately 20% of U.S. population
- iGaming is legalized in additional states; DraftKings generates revenue from states representing a further 4% of the U.S. population
- DFS continues to maintain leading market position
- SBTech grows from existing and newly acquired customers

HISTORICAL / PROJECTED NET REVENUE

(\$ in millions)



5 PROPOSED TRANSACTION SUMMARY







- Diamond Eagle Acquisition Corp. is a publicly listed special purpose acquisition vehicle with over \$400 million in cash
- DEAC has agreed to combine with DraftKings and SBTech
 - Values the combined DK and SBT business at \$2.7 billion (based on book value of DEAC)
 - Represents an attractive entry multiple of 3.9x 2021E revenue; projected annual revenue growth of 30%+ as states legalize and launch sports betting and iGaming
 - DK founders and shareholders are rolling 100% of their equity;
 SBT shareholders are rolling ~\$450 million of equity
- Post-closing, the combined company will have a dual class shareholder structure with super voting rights comprised of Class A common stock, which will carry one vote per share, and Class B common stock, which will carry 10 votes per share. Jason Robins will hold Class A and Class B common stock such that he will hold approximately 90% of voting power.
- Concurrent with this transaction, DK and DEAC have raised \$372 million⁽²⁾ in committed PIPE equity from select investors
- After giving effect to the transaction (assuming no redemptions), the company will have over \$500 million of unrestricted cash with public equity currency to ensure access to capital to fuel growth

Note: DraftKings may increase the PIPE size between transaction announcement and close.

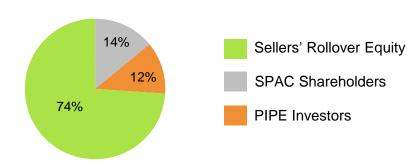
- (1) Cash held in the trust account as of September 30, 2019.
- (2) Includes \$67 million in DK convertible notes that convert to PIPE shares. This amount does not count toward the determination of the satisfaction of the Minimum Proceeds Condition under the BCA.
- (3) Figures may not foot due to rounding. Assumes no redemptions from DEAC's trust account.
- (4) Represents SBT cash consideration converted to USD at 1.098 USD/EUR.
- (5) Represents total seller equity value including value of outstanding vested options.
- (6) Includes 80,000 founder shares that have been transferred to DEAC's independent directors
- (7) Includes \$14.0 million in deferred underwriting commissions related to DEAC's initial public offering.
- (8) Excludes DEAC warrants and earnout shares.

ILLUSTRATIVE SOURCES AND USES(3)

(\$ in millions)

Sources		Uses	
DEAC Cash in Trust ⁽¹⁾	\$403	Cash to Balance Sheet	\$527
PIPE Investment ⁽²⁾	372	Cash to SBT Shareholders ⁽⁴⁾	198
Sellers' Equity ⁽⁵⁾	2,700	Sellers' Equity ⁽⁵⁾	2,700
SPAC Upfront Founder Equity ⁽⁶⁾	37	SPAC Upfront Founder Equity ⁽⁶⁾	37
		Transaction Fees ⁽⁷⁾	50
Total	\$3,512	Total	\$3,512

ILLUSTRATIVE PRO FORMA OWNERSHIP AT CLOSE(3),(8)





APPENDIX

COMBINED COMPANY P&L

(\$ in thousands)

	For the Nine Months Ended	For the Twelve Months Ended	
	September 30, 2019	December 31, 2018	
Net Revenue	\$268,773	\$308,533	
Cost of Revenue	114,080	113,911	
Sales and Marketing	129,791	150,077	
Product and Technology	54,934	44,905	
General and Administrative	86,701	86,578	
Loss from Operations	\$(116,733)	\$(86,938)	
Interest Income (Expense)	1,154	379	
Other Income - Interest on Trust Account	-	-	
Financial Income	-	-	
Financial Expenses	-	-	
Loss Before Income Tax Expense	\$(115,579)	\$(86,559)	
Income Tax Expense	8,845	9,955	
Net Income/(Loss)	\$(124,424)	\$(96,514)	

DRAFTKINGS KPI COMPARISON OVER TIME

USERS IN 000'S

KEY PERFORMANCE INDICATORS

Monthly Unique Payers ("MUPs")

- We define MUPs as the number of unique paid users ("payers") per month who had a paid engagement (i.e., participated in a real-money DFS contest, sports bet or casino game) across one or more of our product offerings via our platform
- MUPs is a key indicator of the scale of our user base and awareness of our brand
- We believe that the growth of our MUP base is indicative of our long-term revenue growth potential

Average Revenue per MUP ("ARPMUP")

- We define and calculate ARPMUP as the average monthly revenue for a reporting period, divided by MUPs (i.e., the average number of unique payers) for the same period
- ARPMUP represents our ability to drive usage and monetization of our product offerings
- We use ARPMUP to analyze comparative revenue growth and measure customer monetization and engagement trends

	Nine months ended September 30,			ended iber 31,
	2019	2018	2018	2017
Monthly Unique Payers ("MUPs")	565	485	601	574
Average Revenue per MUP ("ARPMUP")	\$38	\$30	\$31	\$28

EXPERIENCED AND FOUNDER-LED LEADERSHIP TEAM

Y	ears experience	
Jason Robins Chief Executive Officer (Co-founder)	16	 Oversees strategy and operations and drives funding and partnerships Duke University (B.A. Economics, B.S. Computer Science) Founded DraftKings in 2011
Paul Liberman President, Global Technology and Product (Co-founder) Vistaprint → ANALOG ANDO MEDIA OCCUPATION OF ANALOG AND MEDIA OCCUPATION OCCUPATION OF ANALOG AND MEDIA OCCUPATION O	14	 Oversees technology, product management/delivery and growth marketing Worcester Polytechnic Institute (B.S. Electrical Engineering, Computer Science) Founded DraftKings in 2011
Matt Kalish President, North America (Co-founder)	15	 Oversees performance of DFS, OSB, and iGaming offerings and leads operations, marketing, analytics, and customer experience departments Columbia (B.A. Economics, B.S. Computer Science), Boston College (MBA) Founded DraftKings in 2011
Jason Park Chief Financial Officer BainCapital McKinsey & Company	20	 Oversees accounting, tax, treasury, financial planning and analysis, and investor relations departments University of Michigan (B.B.A. and MAcc), The Wharton School (MBA)
R. Stanton Dodge Chief Legal Officer and Secretary	25+	 Oversees legal, government affairs and communications teams University of Vermont (B.S., Accounting), Suffolk University (J.D.)
Tim Dent Chief Compliance Officer Betclic	25+	 Early investor in DraftKings and advisor prior to joining full-time in 2013 Oversees compliance, risk management/payments, and licensing University of Massachusetts (Accounting), Licensed CPA
Travis Dunn Chief Technology Officer Vistaprint	19	 Oversees all technology and engineering efforts Western Washington University
Tom Goedde Chief Marketing Officer	25+	 Oversees Brand Marketing and Creative Carroll College (B.A. Speech Communications Theory; B.A Public Relations)
Ezra Kucharz Chief Business Officer	25+	 Oversees business strategy, ad sales, business development and corporate development Boston University (BA, Biomedical Engineering), University of Houston (MS Engineering Management), Duke University (MS Medical Informatics)
David Lebow Chief of Staff Aol.	25+	 Chief of Staff to the CEO Ithaca College (B.S. Business, Communications Management)
Graham Walters Chief People Officer	14	 Oversees human resources, real estate, and workplace experience University of Massachusetts (B.B.A. Operation Management)
Andy Yang Chief Product Officer	19	 Oversees product management efforts Stanford University (B.S Computer Science; M.S. Management Science & Engineering)

SBTECH HAS AN EXPERIENCED MANAGEMENT TEAM TO DRIVE CONTINUED GROWTH

Chief Financial Officer

Years experience **Richard Carter** ■ Joined in February 2016 14 **Numis** Chief Executive Officer Previously held research positions at Deutsche Bank and Numis Securities **Andrew Cochrane** ■ Joined in June 2017 to drive Customer and New Business revenues HILL 7 SPORTINGSOLUTIONS Chief Development Previously held operating positions at Sporting Solutions and William Hill Officer **Dave Hammond** Joined in December 2018 to manage global operations PADDYPOWER. 25+ **INSPIRED Chief Operations Officer** Previously held leadership positions at Paddy Power Betfair and Inspired Gaming ■ Joined in June 2016 to drive global product development Ian Bradley sportgroup 11 Chief Strategy Officer Previously held positions at the Sporting Group Jeremie Kanter **play**tech ■ Joined in November 2018 14 Head of Compliance ■ Previously managed Playtech's B2C compliance function dentsu Joined in summer 2019 to improve both products and internal discussion making Julian Elliott **NEGIS** 15 ■ Previously served as Chief Data Officer at Tyrell Corporation and Dentsu Aegis Chief Data Officer LLOYDS BANK network Melissa Riahei ■ Joined in June 2019 to oversee and lead the U.S. business 12 President, U.S. Previously held strategic roles at the Illinois Lottery, U.S. Digital Gaming, and b spot b spot Deloitte. Shay Berka ■ Joined in 2012 as group CFO VISA 16

■ Previously held positions at Visa, Psagot and Deloitte